







Today's eyeglass shoppers desire the ability to personalize frames and lenses to stand out from the crowd. With new colour and style choices from Transitions Optical, consumers can turn to *Transitions® Light Intelligent Lenses™* to help enhance their level of self-expression, while still helping to protect their eyes from UV and harmful blue light.

As part of the *Light Under Control*™ campaign,

Transitions Optical is
further building upon the
company's efforts to recruit
new wearers and attract
a younger generation of
single-vision wearers to
the photochromic lens
category.

This guide will help eyecare professionals and patients create the most stylish match between frames and lenses. Use this resource to explore the different lens colour offerings and mirror finishes from Transitions Optical and learn how to pair them with a myriad of frame options.

50% of consumers will absolutely try *Transitions* lenses if recommended by an eyecare professional.¹



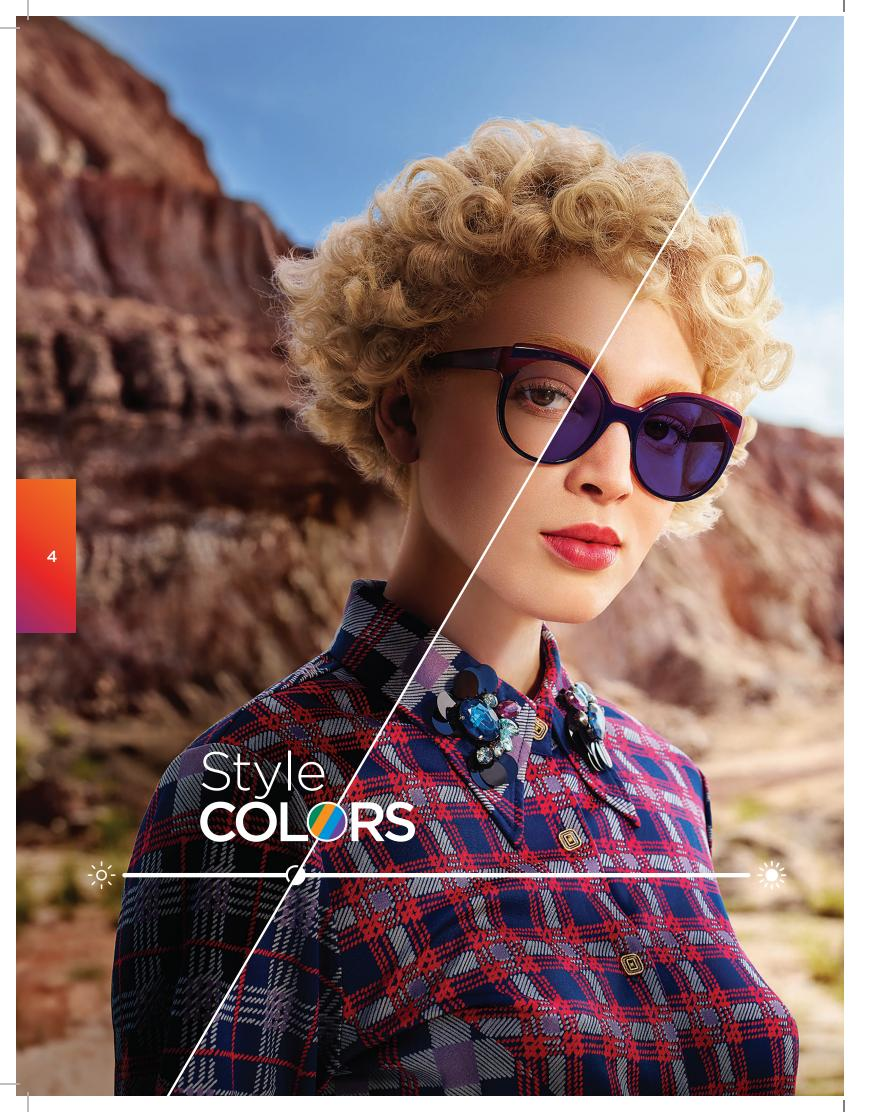














63% OF EYEGLASS WEARERS EXPECT THEIR GLASSES TO GIVE THEM A UNIQUE LOOK²

Transitions® Signature® lenses style colors feature four new vibrant fashion colours – sapphire, amethyst, amber and emerald green – and complement the existing iconic colours – grey, brown and graphite green – for seven total *Transitions Signature* lens colours.

The new style colors are an extension of the *Transitions Signature* lens portfolio and offer the same world-class features and benefits of *Chromea7* $^{\text{TM}}$ technology: optimal comfort, protection and indoor clarity.








The new *Transitions® XTRActive®* style mirrors feature five customizable mirror finishes, and provide intelligent visual comfort and hassle-free protection from UV and harmful blue light, thanks to the advanced *Transitions XTRActive* technology. *Transitions XTRActive* style mirrors are a stylish second pair offering for clear and existing *Transitions* lens wearers.

SELECT TRANSITIONS XTRACTIVE IN GREY OR BROWN



THE BLUE GREEN, SILVER AND VIOLET BLUE MIRRORS PAIR WELL WITH GREY LENSES.
THE FLASH GOLD AND COPPER MIRRORS PAIR WELL WITH BROWN LENSES.





MONO-**CHROMATIC**

A simple pairing is a monochromatic colour scheme featuring one colour. This can be done with neutrals such as brown *Transitions Signature* lenses with a brown frame.

For a bolder look, utilize the new style colors or style mirrors with a frame of the same colour or finish.

For a twist, pull a matching lens colour from the frame. For instance, on-trend tortoiseshell frames come in many colour palettes pair a blue tortoiseshell frame with the sapphire *Transitions Signature* lenses to make the frames pop.















METALLIC FRAMES









BROWN LENSES WITH FLASH GOLD MIRROR FINISH



BLUE TORTOISESHELL FRAMES



SAPPHIRE LENSES





CONTRASTING

Colours opposite of each other on the colour wheel are complementary colours.

The contrast of a red frame with the emerald green Transitions Signature lens creates a vibrant look.

For a more subtle contrast, try pairing a frame with a hint of brown and the sapphire lens.

For a bolder look, pair an amethyst lens with a bright yellow frame.

ANALOGOUS

Analogous colours are groups of three colours that are next to each other on the colour wheel, such as blue, blue-violet and violet. These neighbouring colour schemes match well and are pleasing to the eye. A blue frame pairs well with amethyst lenses.

A frame with a wood texture or other earthy tone matches well with emerald green or the blue green mirror.



RED FRAMES







EMERALD GREEN LENSES





BROWN FRAMES







SAPPHIRE LENSES



YELLOW FRAMES









AMETHYST LENSES



BLUE FRAMES







AMETHYST LENSES

LENSES



EARTH TONE FRAMES



















GREY LENSES WITH BLUE GREEN MIRROR FINISH



FRAME STYLES & TRENDS

Consider frame styles and textures to make a statement or stay on-trend. In general, *Transitions* lenses look best in larger frames that work indoors and provide a sunglass look outdoors.

A heavy, plastic frame will make the style mirror lenses look more opaque. Consider pairing a sporty amethyst, or mirror finish,

looking or oversized frame with a bold style color, like like violet blue or flash gold.













GREY LENSES WITH VIOLET BLUE MIRROR FINISH



CHUNKY FRAMES







BROWN LENSES WITH FLASH GOLD MIRROR FINISH



SPORTY FRAMES









AMETHYST LENSES

Translucent frames continue to trend up and pair well with any Transitions lenses. Whether clear or with a touch of colour, they look fantastic with the new style colors and mirror finishes.

Throw it back with cat-eye frames for an effortless monochromatic look, or try metal frames, which are perfectly complementary to emerald green *Transitions* Signature lenses.



TRANSLUCENT FRAMES









BROWN LENSES WITH COPPER MIRROR FINISH



CAT EYE FRAMES







AMBER LENSES







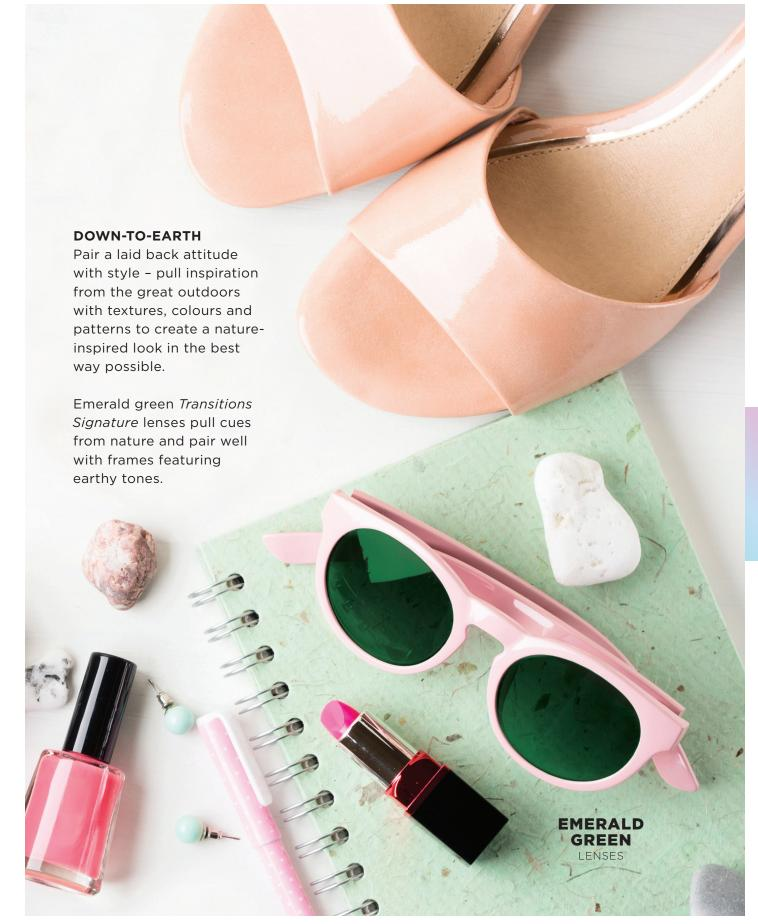
GREY LENSES WITH SILVER MIRROR FINISH
























STAYING ON TOP OF EYEWEAR TRENDS

Eyewear and fashion trends are ever-changing and it's important to stay on top of the hottest trends. There are many resources to help eyecare professionals and patients put their best face forward.



Visit Transitions.com for more on the portfolio of *Transitions* lens products.



Eyecessorize, a campaign from the Vision Council, offers a breadth of resources on eyewear fashion and trends. Learn more at eyecessorize.com.

Transitions.com



SHEENA TAFF | Eyecare Professional Contributor
Sheena Taff, Optician and optical blogger, is dedicated to sharing her passion for eyewear artistry, pairing wearers with smart and stylish frame and lens combinations.
Through her blog, OpticianAboutTown.com, Sheena inspires eyeglass wearers to create the perfect eyeglass wardrobe.
For more advice on pairing frames and lenses, visit Sheena's blog or follow her on Instagram @optician.about.town.

